

## SUNSET

## Bedroom Collection



## Customize Your Stuart David Handcrafted Bedroom:

CHERRY

MAPLE

RED OAK

+BEECH

ΑK

CK

ΗK

MAP

OAK

QS WAL

CHY

RUSTIC ALDER

RUSTIC CHERRY

RUSTIC HICKORY

RUSTIC WHITE OAK Quartersawn White Oak

AMERICAN WALNUT

Over 100
Designer Finishes\*

Queen CALIFORNIA KING Eastern King

**CUSTOM SIZE MODIFICATIONS** AVAILABLE W/QUOTE APPROVAL

O-1SIDE - 1 SIDE OF DRAWERS O-ABR - ADJUSTABLE BED O-TFL - EXTRA LONG TWIN OR FULL O-PDECK - PLATFORM DECK

\* See price list for exclusions & current selections

210 **Molded Base Raised Paneled Sides** 

**Raised Paneled Doors** 

**Flush Inset Drawers** 



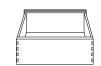


290 **Moldd Base Recessed Paneled Sides Recessed Paneled Doors Flush Inset Drawers** 

### Standard Features:



 Drawers suspended with heavy duty undermount full extension soft-close guides allowing for effortless opening and closing.



•All wood drawers assembled with dovetail joints for strength. •Drawer interiors are smoothly sanded and lacquer-sealed.



a key element of construction. A board's end is cut off for insertion into a mortise. Tenons are then secured with wood pins.



 Permanent joint construction. We use a variety of joint construction methods that are time tested to ensure life long durability and strength

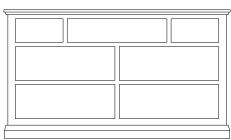


•Case backs (1/4" thick) with recessed back panels.

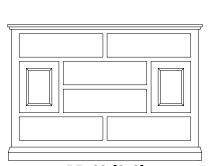
# SUNSET Bedroom Collection

## **DRESSERS**

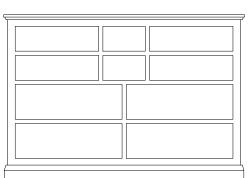




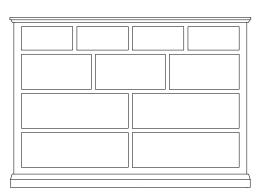
BD-43-[2\_0] Dresser 7 Drawers 68w 19d 39h



BD-02-[2 0] Dresser 6 Drawers, 2 Doors 58w 19d 40h



BD-719-[2 0] Dresser 10 Drawers 72w 19d 48h



BD-44-[2 0] Dresser 11 Drawers 72w 19d 51h

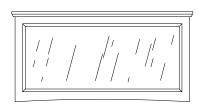
## **MIRRORS**

BM-AS10-[209] **Arched Mirror** Attaches to Dresser/Chest and Wall Mount 51w 3d 31h



BM-AT11-[209] **Arched Mirror** Attaches to Dresser/Chest and Wall Mount 51w 3d 41h





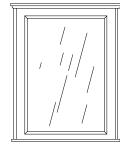
BM-73-[209] Mirror **Wall Mount** 54w 3d 27h



BM-13-[209] Mirror **Wall Mount** 54w 3d 32h



BM-10-[209] Mirror Attaches to Dresser/Chest and Wall Mount 41w 3d 35h



BM-12-[209] Mirror Attaches to Dresser/Chest and Wall Mount 33w 3d 42h



WOODS: AK • BEC • CHY • CK • HK
MAP • OAK • OK • QS • WAL

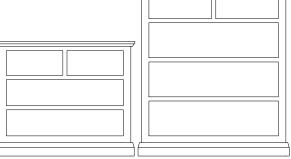


BC-31-[2\_0]

Chest

4 Drawers

42w 19d 34h



BC-716-[2\_0] Chest

**5 Drawers** 46w 19d 52h



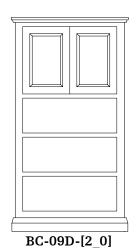
**5 Drawers** 39w 19d 52h

BC-77-[2\_0] Narrow Chest

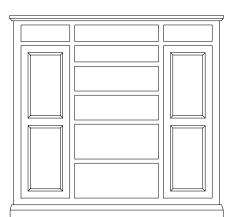
**5 Drawers** 27w 19d 52h



BC-09-[2\_0] Chest 6 Drawers 35w 19d 64h




Chest
3 Drawers, 2 Doors
1 adj Shelf
35w 19d 64h



BC-27-[2\_0] Chest 8 Drawers, 2 Doors 6 adj Shelves

64w 19d 61h

BC-96D-[2\_0] Chest 12 Drawers, 1 Door 2 adj Shelves 52w 19d 62h



BC-89-[2\_0] Bench Chest 2 Drawers 48w 19d 24h



BC-98-[2\_0] Lift Top Bench Chest Cedar Lined 48w 19d 24h



## **NIGHTSTANDS**





BN-23-[2\_0] Nightstand 2 Drawers 27w 19d 26h



BN-21-[2\_0] Nightstand 3 Drawers 22w 19d 31h



BN-22L-[2 0]

(hinges on Left)
BN-22R-[2 0]
(hinges on Right)
Nightstand

Nightstand 1 Drawer, 1 Door 22w 19d 31h



BN-65-[2\_0] Nightstand 3 Drawers 27w 19d 31h



BN-24-[2\_0] Nightstand 3 Drawers 33w 19d 32h



